

The Finance Shop



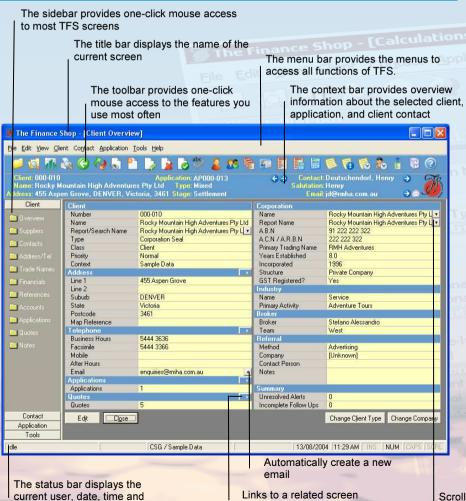
The Finance Shop

activity

The Finance Shop (TFS) provides finance and leasing brokers with a comprehensive finance application management solution.

TFS provides all the key features required to manage clients and their finance applications. From initial quote to the completion of the application.

The Finance Shop [Client Overview] Screen



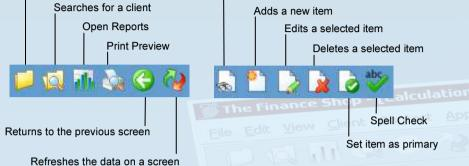
Quick Procedures		
To Do These Tasks	Do This	
Select a Client	Press F3 or click	
Search for a Client	Press F4 or click	
Add new Client	Press F8	
Add new Application	Press CTRL + F8	
View a list of reports	Press CTRL + R or click	
Print Preview	Click	Earl Cont
Re-Read & Refresh Data	Press SHIFT + F5 or click	a Company of the Comp
View Client Overview	Press CTRL + T or click	ent Transidual / Ballo
View a Client's Contacts	Click	Percentage
View a Client's Applications	Click	Interest Pate
View the Application Overview	Press CTRL + A or click	Wholesald
View the Application Calculations	Press CTRL + L or click	Term (Months)
Open the Quick Calculator	Press F11 or click	In Advance?
View Comments	Press F7 or click	Period
Add a New Comment 50.00	Press CTRL + F7	Single Repa
View Alerts \$10,000.00	Press F6 or click	Net GST
View Follow Up	Press F9 or click	Stamp Duty
View Personal Follow Up	Press SHIFT + F9 or click	Total
Launch SmartLodge \$1,000.0	Press CTRL + S or click	Net
Launch TFS Administration	Click	GS I Stamp Du
Launch TFS SmartCampaign	Click	
View Help Guide	Press F1 or click	?
Blokelage	500.00	

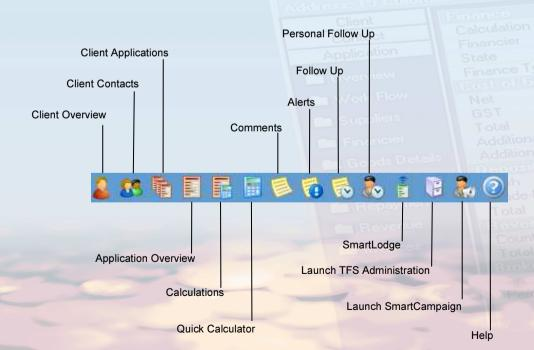


The Finance Shop



Selects a client Searches for a client Views a selected item Adds a new item





Keyboard Shortcut Keys		
To Do These Tasks	Use These Keys	
Open a popup dialog	ENTER	
Move forward through the fields in a grid	TAB	
Move backward through the fields in a grid	SHIFT + TAB	
Move to the top of a list	HOME	
Move to the bottom of a list	END	
Move to the list item above		
Move to the list item below	*	
Select a control such as a button	ENTER	
Close a menu, dialog or screen	ESC Percentage	
Toggle between open applications	ALT + TAB	
Close The Finance Shop	ALT + F4 Effective	

Do This	
Click	riod Ral
Click	v et
Click	X ST
Click	▼ID
Click	THE REP
Click	GST
Click	Solve
Click	
	Click Click Click Click Click Click Click Click